

SYTFL090XE6S

9.0 GHz Surface Mount Lowpass Filter

Description

Yantel's surface mount catalog low pass filters utilize Yantel's high dielectric ceramic materials to provide small size and minimal performance variation over temperature. The catalog LPF's are offered with the same footprint in a variety of frequency bands to provide a drop in solution with highly repeatable performance.

Features

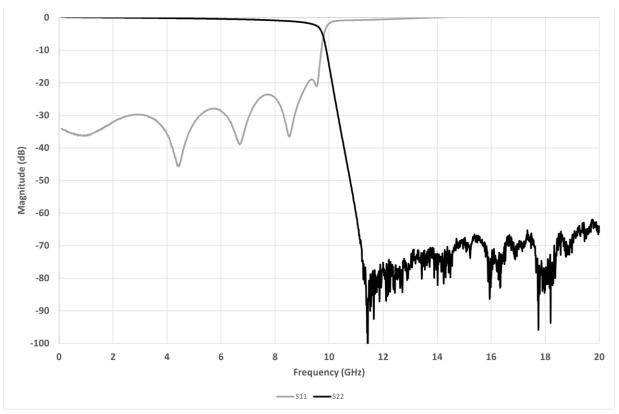
- Small Size
- Fully Shielded Component
- Solder Surface Mount Package
- Moisture Sensitivity Level: MSL1
- Frequency Stable over Temperature
- Operating & Storage Temp: -55°C to +125°C
- Characteristic Impedance: 50Ω

Specifications*

Parameter	Frequency Range (GHz)	Min	Тур.	Max
Insertion Loss (dB)	DC - 9.0		1.5	2.0
Return Loss (dB)		15.0	20.0	
High Side Rejection (dB)	11.0 - 20.0	55.0	60.0	
CW Input Power** (W)	DC - 6.0			10
$\theta_{JC} \left(\frac{^{\circ}C}{W} \right)$	7.5			
Size (L x W x H)	9.14 x 3.05 x 2.90 mm			

^{*}Electrical specifications based on typical probed performance at room temperature. Insertion loss shall vary ±0.5dB over temperature.

Typical Measured Performance



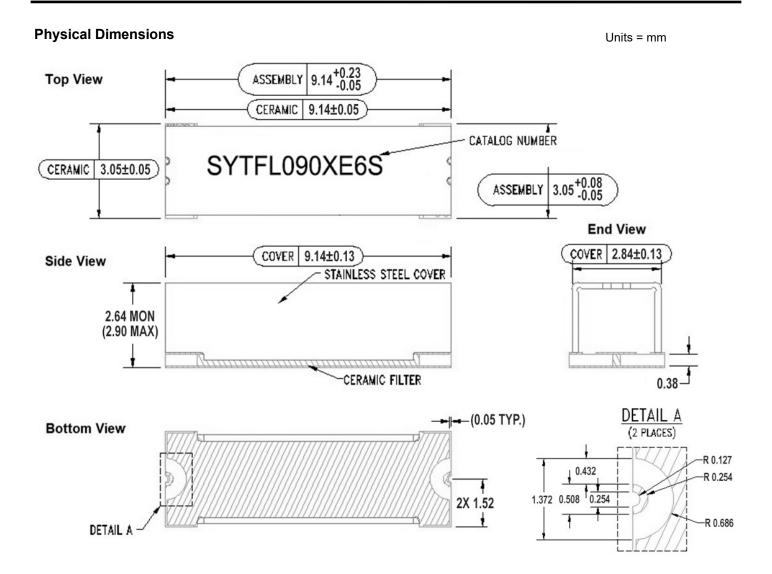
^{*}Typical de-embedded measured performance mounted on a connectorized test fixture. DEB is 0.254mm RO4350B with 50.00hm CPW ground traces going into the ports at room temperature.

^{**}Power rating assumes the component will be mounted to a PCB with good thermally conducting ground vias as outlined in the recommended PCB layout that are connected to an adequate heat sink. Max power is based on 125°C base temperature.



SYTFL090XE6S

9.0 GHz Surface Mount Lowpass Filter



Notes:

1. Termination Finish:

ENIG: 76-152 μm Au over 1270 μm Ni

2. Maximum Assembly Process Temperature: 250°C

3.Dimension tolerance: ±0.05

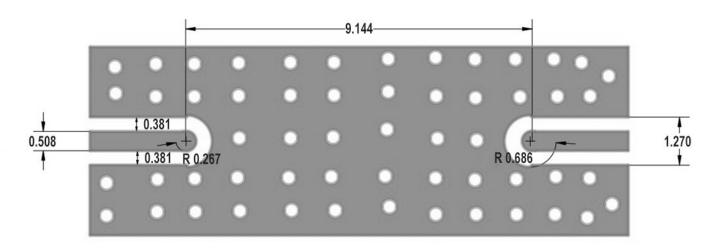


SYTFL090XE6S

9.0 GHz Surface Mount Lowpass Filter



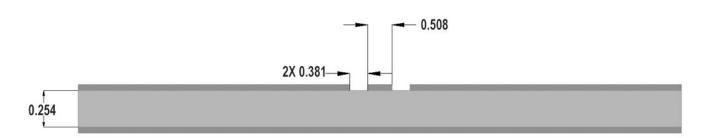
Unit = mm



Ground Via



PWB Copper



Note:

- 50Ω trace dimensions are application specific.
- 50Ω trace dimensions are designed for 0.254mml thick R04350B Rogers Board.
- Ensure adequate grounding beneath the part.